
### **SPECIFICATIONS**

Model	BTU	Width		Height		Depth		Glass
		Actual	Framing	Actual	Framing	Actual	Framing	GIASS
AX36-1	35,500	35 1/2"	35 3/4"	42 7/16"	43 5/8"	18 3/4"	19"	25 11/16" x 30 3/8"
AX42-1	38,000	42 1/2"	42 3/4"	45 7/16"	46 5/8"	18 7/8"	19"	28 11/16" x 37 5/16"





## **EXPERIENCE THE POWER OF FIRE**

#### **ENHANCE YOUR WELLBEING**

Napoleon's Power of Fire research has proven a fireplace can help reduce stress and stimulate your brain.

SCAN TO LEARN MORE ABOUT THE RESEARCH AND THE HEALTH BENEFITS OF FIREPLACES

**Authorized Dealer** 



napoleon.com

24 Napoleon Road, Barrie, Ontario, Canada L4M 0G8 103 Miller Drive, Crittenden, Kentucky, USA 41030 7200 Trans Canada Highway, Montreal, Quebec, Canada H4T 1A3


PHONE: 1-888-721-7253 hearthsupport@napoleon.com











Consult your owner's manual for complete installation instructions and proper clearances to combustible materials. Check all local and national building codes and gas regulations. All specifications are subject to change without prior notice due to on-going product improvements. Products may not be exactly as shown. Flame height and activity is influenced by varying vent configurations and may not appear as shown. Napoleon\* is a registered trademark of Wolf Steel Group Inc. EnerGuide - A Canadian efficiency standard based on frequent, short start-up and cool-down cycles. All appliances sold in Canada are subject to this EnerGuide rating system. AFUE- A US efficiency standard (Department of Energy) based on extended on/off cycles, more typical of fireplace usage. Steady State - Reflects the highest possible overall heating efficiency.

ADBRN1-GTAX Effective:



# ALTITUDE X

## **DIRECT VENT GAS FIREPLACES**

AX36-1 | AX42-1



The Altitude X Gas Fireplace offers an improved firebox that provides a premium flame and an immersive full view experience. This fireplace features a multitude of design options, including realistic log sets, to match your style. Control it effortlessly through the eFIRE mobile app. Plus, optional heat management systems ensure optimal warmth distribution and reduced clearances to TVs. Enhance your space with the Altitude X, where luxury and convenience seamlessly merge.



## FEATURES & CUSTOMIZATION

### **OVERVIEW**

- Full-view fireplace featuring a clean face design for optimum view of the fire
- · Standard blower included
- Full view safety barrier included
- Ceramic glass

- Includes top lights for an illuminated effect
- Up to 38,000 BTU's
- Warranty: President's Limited Lifetime
- Sizes: 36", 42"

### **MEDIA**







**Choose One:** Driftwood Logs, Oak Logs, Birch Logs

#### OPTIONAL DECORATIVE PANELS



MIRRO-FLAME® Porcelain Reflective Radiant Panels



Black Illusion Glass



Westminster Grey Herringbone




Westminster **Grey Standard** 



**Newport Standard** 

### **OPTIONAL TRIMS & SURROUNDS**

#### **FINISH TRIM**



Black, Charcoal Gun Metal, Black

#### **ZEN FRONT**





Charcoal, Black

#### WHITNEY FRONT





Arched Iron Element: Antique Pewter, Burnished Brass, Satin Nickel

#### **DENALI FRONT**







Straight Iron Element: Antique Pewter, Burnished Brass, Satin Nickel



### **CONTROLS**

**EFIRE MOBILE APP:** Providing a more connected and convenient experience by controlling every setting right from your mobile device. This includes: on/off, flame height and blower speed, top light and more!

**REMOTE:** Included remote controls every function of your fireplace including; on/off, thermostat, flame, top lights, and blower speed.





## **OPTIONAL HEAT MANAGEMENT**

UNIVERSAL HEAT MANAGEMENT (UHM): This system operates electricity-free and without blowers, utilizing a set of ducts to efficiently circulate heat throughout the room, rather than blowing it directly from the front of the fireplace. Additionally, the Universal Heat Management (UHM) system lowers clearances for combustibles and enables the safe installation of electronics above the fireplace.

HOT AIR DISTRIBUTION KIT: Efficiently moves warm air from the fireplace to a different room or outdoors using flexible ducting.



## **INNOVATIONS**

BATTERY BACK-UP CONTROL: In the event of a loss of power, your fireplace will still light and keep you warm (batteries are not included but you can charge with your own power bank).

**DIRECT VENT:** Effectively removes exhaust and fumes from your space, keeping your indoor air clean while also conserving energy.