

The STARfire Series Gas Fireplaces. Endless Choices.

Created with Napoleon's state-of-the-art gas fireplace technoloy, the STARfire Series offers a wide range of heat output and advanced burner technology.

The STARfire Series offers something for everyone with three distinct burner choices. The realistic hand painted TALL FLAME PHAZER log set is rich in detail and creates a towering show of flames, the PHAZER OAK log set disburses flames across the width of the firebox for a traditional hand built fire appearance, and the Fire Cradle hosts a bed of dazzling CRYSTALINE glass embers that glitter under the mass flame for a modern spectacle.

Additional media kits and enhancement kits are available to create your own personal look, ensuring a fireplace experience you will love today and forever.





STARfire [™] **35** Direct Vent Fireplace



HDX35 Up to 35,000 BTU's 42 ¾"h x 43 ¾"w x 20 ¼"d Available in natural gas or propane

STARfire[™] 52

Direct Vent Fireplace



HDX52-2 Up to 55,000 BTU's 54 ¹³/₁₆"h x 56 ½"w x 29 ½"d Available in natural gas or propane



Burner Options



Fire Cradle



TALL FLAME PHAZER® Log Set



PHAZER° OAK Log Set

- Three burner options create more choices for individuals, while ensuring you a fireplace you will love forever.
- A modern Fire Cradle places beautiful CRYSTALINE glass embers on display at the base of a stunning flame.
- The PHAZER® OAK log set visually creates an authentic built firewood experience.
- The Tall Flame PHAZER log set houses a towering flame for a powerful and impressive focal point.



Surrounds & Decorative Fronts



Safety Barrier Front

Available with a commercial safety barrier or

PREMIUM safety barrier



Decorative Rectangular Surround - Wrought Iron



Decorative Safety Barrier Front

Available with a commercial safety barrier or

PREMIUM safety barrier



Decorative Arched Surround - Wrought Iron





Antique White LEDGEROCK Decorative Brick Panels



Cappuccino MIRRO-FLAME Porcelain Reflective Radiant Panels



Custom Blend LEDGEROCK Decorative Brick Panels



Platinum MIRRO-FLAME Porcelain Reflective Radiant Panels



Herringbone Decorative Brick Panels



Black MIRRO-FLAME® Porcelain Reflective Radiant Panels



Newport Deluxe Decorative Brick Panels

Decorative Panels allow you to "dress up" your fireplace.

Add a brick kit to create an authentic wood masonry appearance. Match your pre-existing decor with four style choices to choose from.

Choose to add a MIRRO-FLAME Porcelain Reflective Radiant Panel in one of three colors to echo and maximize the fireplace's flame.









Glass Media Kit - Clear



Glass Media Kit - Red



Glass Media Kit – Black



Glass Media Kit – Topaz



Glass Media Kit – Amber

Customize to your heart's content with the decorative media options.

The Fire Cradle burner is home to the CRYSTALINE glass embers. Want a different color glass? Change it to one of five alternative colors and enjoy the shine and shimmer reflected from the flames within the fire cradle.

Imitate picturesque natural landscapes with Beach Fire driftwood logs combined with Mineral Rocks.



Grey River Rocks



Driftwood Log and Rock Media Enhancement Kit

Features

- Exclusive Napoleon **NIGHT LIGHT** radiates a warm glow to the room even when the fireplace is off
- Back-up control system ensures reliable use, even during power failures
- Choice of Fire Cradle with CRYSTALINE glass or two different PHAZER log set burner assemblies
- Choose from decorative or classic front, both come complete with screen
- Optional MIRRO-FLAME Porcelain Reflective Radiant Panels in Black, Platinum or Cappuccino

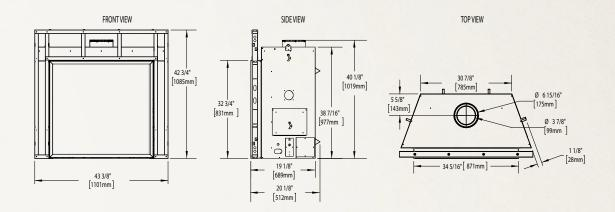
- Optional brick kits in Antique White LEDGEROCK, Custom Blend LEDGEROCK, Newport[™] or Herringbone
- Optional glass ember media kits in black, blue, red, amber, clear and topaz to replace or add to the CRYSTALINE ember bed
- Optional Driftwood Log and Rock Media enhancement kit available. Comes with four driftwood logs and a variety of mineral rocks
- Optional AMBIENT-GLOW metal fibers are designed to enhance the glowing embers on gas fires



STARfire 35

Shown on pages 4

*Fronts/Surrounds may change unit dimensions

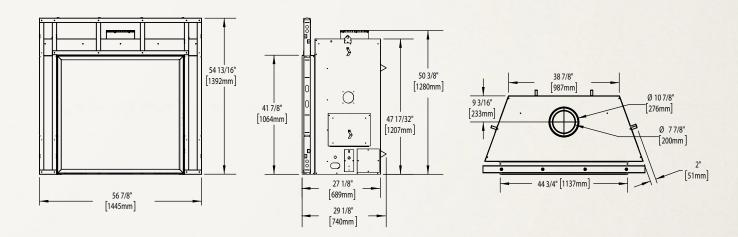


M	odel	BTU's (Input)		Venting 4" x 7"	Height		Front Width		Depth		Glass Type	Glass Size		Glass Area (sq. in.)	Efficiencies			Blower	Mobile Home	Electronic Ignition
		Natural Gas	Propane	1	Actual	Framing	Actual	Framing	Actual	Framing	1,700	Height	Width	(34)	EnerGuide	AFUE	Steady State		Certified	igillion
НС	DX35	35,000	35,000	Тор	42 ¾"	43"	43 %"	43 %"	20 %"	19 %"	Ceramic	31 1/4"	28 5/32"	876	68.9%	-	66.7%	Optional	Yes	Yes

STARfire 52

Shown on pages 5

*Fronts/Surrounds may change unit dimensions



Model	BTU's (Input)		Venting 8" x 10"	Height		Front Width		Depth		Glass Type	Glass Size		Glass Area (sa. in.)	Efficiencies			Blower	Mobile Home	Electronic Ignition
	Natural Gas	Propane	0	Actual	Framing	Actual	Framing	Actual	Framing	.,,,,,	Height	Width	(54)	EnerGuide	AFUE	Steady State		Certified	.9
HDX52-2	55,000	55,000	Тор	54 ¹³ / ₁₆ "	55 1/4"	56 %"	57 3/8"	29 1/8"	29 ¾"	Ceramic	37 ½"	41 ¾"	1566	65.2%	-	53.6%	Optional	Yes	Yes

Certified under Canadian and American National Standards.



NAPOLEON - CELEBRATING OVER 40 YEARS OF HOME COMFORT PRODUCTS









24 Napoleon Road, Barrie, Ontario, Canada L4M 0G8 103 Miller Drive, Crittenden, Kentucky, USA 41030 7200 Trans Canada Highway, Montreal, Quebec, Canada H4T 1A3

Tel: 705-721-1212 Fax: 705-722-6031 napoleonfireplaces.com



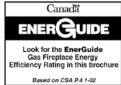








Authorized Dealer



Consult your owner's manual for complete installation instructions and proper clearances to combustible materials. Check all local and national building codes and gas regulations. All specifications are subject to change without prior notice due to on-going product improvements. Products may not be exactly as shown. Flame height and activity is influenced by varying vent configurations and may not appear as shown. Napoleon' is a registered trademark of Wolf Steel Ltd. © Wolf Steel Ltd. EnerGuide - A Canadian efficiency standard based on frequent, short start-up and cool-down cycles. All appliances sold in Canada are subject to this EnerGuide rating system. AFUE- A US efficiency standard (Department of Energy) based on extended on/off cycles, more typical of fireplace usage. Steady State - Reflects the highest possible overall heating efficiency. Product images may vary due to safety barrier regulations coming into effect January 2015.